

REVERSE VOLTAGE - 50 to 1000Volts FORWARD CURRENT - 1.5 Amperes

Features

- Surge overload rating -50 amperes peak
- Ideal for printed circuit board
- · Reliable low cost construction utilizing molded plastic

technique results in expensive product

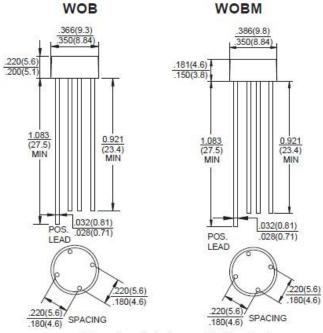
- Mounting position: Any
- RoHS compliant package

Packing & Order Information

1,000(Bulk) / Box

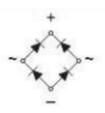


RoHS COMPLIANT



Dimensions in inches and (millimeters)

Graphic symbol



MAXIMUM RATINGS AND ELECTRICAL CHARACTERISTICS

Rating at 25°C ambient temperature unless otherwise specified.											
Single phase, half wave ,60Hz, resistive or inductive load.											
For capacitive load, derate currer Parameter	Symbol	W005 W005M	W01 W01M	W02 W02M	W04 W04M	W06 W06M	W08 W08M	W10 W10M	Unit		
Maximum repetitive peak Reverse voltage	V _{RRM}	50	100	200	400	600	800	1000	v		
Working RMS voltage	V _{RMS}	35	70	140	280	420	560	700	V		
Maximum DC blocking voltage	V _{DC}	50	100	200	400	600	800	1000	V		
Maximum Average Forward Rectified Current @TA=25°C	I _(AV)	1.5							A		
Peak forward surge current 8.3ms single half sine-wave superimposed on rated load	I _{FSM}	50							A		
I2t Rating for Fusing (t<8.3ms)	l ² t	5.0							A ² S		



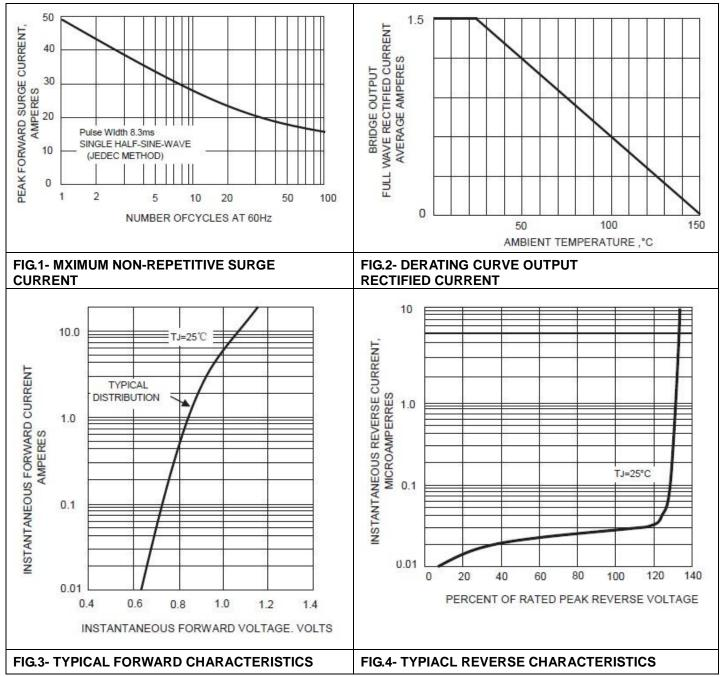
REVERSE VOLTAGE - 50 to 1000Volts FORWARD CURRENT - 1.5 Amperes

Rating at 25°C ambient temperature unless otherwise specified. Single phase, half wave ,60Hz, resistive or inductive load. For capacitive load, derate current by 20%											
Parameter	Symbol	W005 W005M	W01 W01M	W02 W02M	W04 W04M	W06 W06M	W08 W08M	W10 W10M	Unit		
Maximum Forward Voltage Drop Per Element at 1.5A Peak	V _F	1.1						V			
Maximum Reverse Current at Rated TJ=25°C DC Blocking Voltage TJ=100°C	I _R	10.0 1.0						μA mA			
Operating junction temperature range	TJ	-55 to +150							°C		
storage temperature range	T _{STG}	-55 to +150							°C		



REVERSE VOLTAGE - 50 to 1000Volts FORWARD CURRENT - 1.5 Amperes

■RATING AND CHARACTERTIC CURVES





REVERSE VOLTAGE - 50 to 1000Volts FORWARD CURRENT - 1.5 Amperes

Disclaimer

ALL PRODUCT, PRODUCT SPECIFICATIONS AND DATA ARE SUBJECT TO CHANGE WITHOUT NOTICE TO IMPROVE RELIABILITY, FUNCTION OR DESIGN OR OTHERWISE. Bruckewell Technology Inc., its affiliates, agents, and employees, and all persons acting on its or their behalf (collectively, "Bruckewell"), disclaim any and all liability for any errors, inaccuracies or incompleteness contained in any datasheet or in any other disclosure relating to any product. Bruckewell makes no warranty, representation or guarantee regarding the suitability of the products for any particular purpose or the continuing production of any product. To the maximum extent permitted by applicable law, Bruckewell disclaims

- (i) Any and all liability arising out of the application or use of any product.
- (ii) Any and all liability, including without limitation special, consequential or incidental damages.
- (iii) Any and all implied warranties, including warranties of fitness for particular purpose, non-infringement and merchantability.

Statements regarding the suitability of products for certain types of applications are based on Bruckewell's knowledge of typical requirements that are often placed on Bruckewell products in generic applications.

Such statements are not binding statements about the suitability of products for a particular application. It is the customer's responsibility to validate that a particular product with the properties described in the product specification is suitable for use in a particular application. Parameters provided in datasheets and/or specifications may vary in different applications and performance may vary over time.

Product specifications do not expand or otherwise modify Bruckewell's terms and conditions of purchase, including but not limited to the warranty expressed therein.